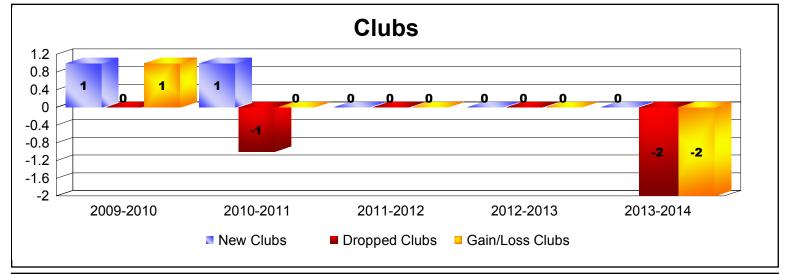
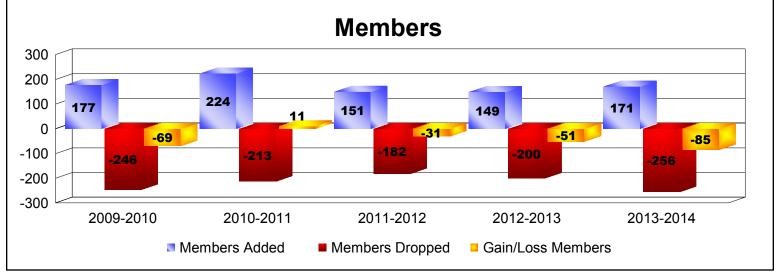
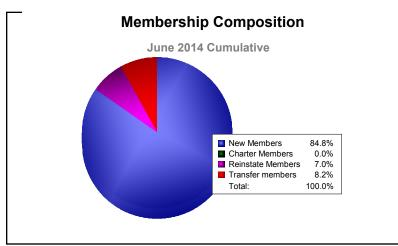
District 23 C

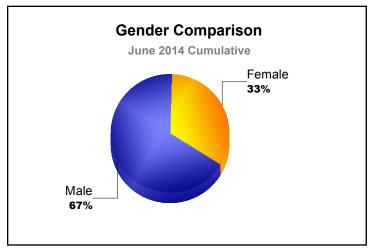
As of June 2014 Cumulative

Year	New Clubs	Dropped Clubs	Gain/ Loss Clubs	New Members	Charter Members	Reinstate Members	Transfer Members	Total Member Added	Total Members Dropped	Gain/ Loss Members
2009-2010	1	0	1	143	21	7	6	177	-246	-69
2010-2011	1	-1	0	157	40	17	10	224	-213	11
2011-2012	0	0	0	143	0	6	2	151	-182	-31
2012-2013	0	0	0	136	0	4	9	149	-200	-51
2013-2014	0	-2	-2	145	0	12	14	171	-256	-85
Average	0	-1	0	145	12	9	8	174	-219	-45









MBR0065 Page 1 of 1 9/2/2014 12:28:47PM